


A better way to plan

Your project, one supplier, one price. Experienced project managers have all the expertise you need to bring your ideas to life, with state of the art tools to help you visualise your designs and structural engineers on hand to make them happen. Regulatory approval is easy, with a range of products specially designed to meet and exceed Building Regulations.

A better way to create warm, bright spaces






A better way to build

We work harder to make it easier for you. Our high quality components are engineered and pre-manufactured to your specifications, they are faster to fit, and often reduce the number of trades people and time required on site. Yet we never compromise on quality to achieve this convenience, so you can have your new space built with complete confidence.

A better way to live

Our thermally efficient glazing and innovative building solutions mean that your home will be flooded with natural light and maintain a comfortable temperature all year round. Plus there are endless design and colour options to help you personalise your room, from stylish perimeter pelmets with integrated lighting, to super-insulated columns and decorative cornices.






Why choose **Ultraframe?**

Ultraframe is the leading name in conservatories, orangeries, glazed extensions and replacement conservatory roofs. We've been designing and manufacturing British made roofing systems and other building solutions for over 35 years and we're proud to have helped extend and improve over two million UK homes.

Conservatory roof manufacturing technology has come a long way in the past few decades, enhancing the range of design options and saving you money on your energy bills. Advances in glass technology mean that a conservatory can be very energy efficient and can reduce sun glare, enabling you to use your conservatory all year round. A high performance glass roof allows a plentiful supply of natural light into your home and is available with many design styles and shapes to help you create a stunning space.

- 08. Conservatories
- 10. Orangeries
- 12. Glazed Extensions
- 14. Replacement Roofs
- 16. Structural Support
- 18. Style, Design & Technical





8

Conservatories

High performance glass means you can flood your home with natural light whilst maintaining an optimal temperature throughout the seasons. See page 22 for performance glazing options.

A conservatory to suit your surroundings

A palette of colour options gives plenty of choice from contemporary greys to heritage colours.

Easy on the eye

Modern, clean lines in the roof open up the skies above bringing natural light and stunning views.

Any size, any shape

Choose from popular, contemporary shapes to suit your home. Choose a lean to for a simplistic shape or a georgian or gable shape with a vaulted ceiling to increase the sense of space.

Enhance your conservatory with sound, light and style. Elegant super insulated columns create a contemporary look, coupled with high thermal performance, which means you can have more glass and natural light in your conservatory.

An internal pelmet adds a room-like feel to your space, providing extra insulation and a place for downlighting and speakers. Add a cornice for a sleek and modern finish, choosing from traditional elegance to contemporary chic. See page 18 for enhancements.



Georgian with curved cornice and internal pelmet



Orangeries

An orangery offers you an exciting and inspiring design that combines the light and open feeling of a conservatory with the tall, pillared grandeur associated with a traditional orangery.

An orangery gets its distinctive look from its lantern shaped roof that creates a real focal point for your room. Ultraframe's advanced insulation technology and thermally efficient glass means that your orangery will always be warm, welcoming and cosy or cool and airy depending on your desired optimal temperature.

Create a traditional or contemporary orangery with a double hipped glass roof and internal pelmet or a flat roof and lantern, paired with solid brick columns or aluminium clad super-insulated columns.

An orangery by Ultraframe combines fresh modern styling with the latest in glazed roof technology. Choose to upgrade to a slimline ridge for less bars and more glass, flooding in more natural light and stunning views. Hidden structural goalposts in the roof design give discrete strength, allowing for large open spans of contemporary bi-fold or sliding doors that create 'grand-design' style home extensions.





Glazed Extensions

Enjoy stunning, uninterrupted views with a glazed extension.

A glazed extension is filled with huge amounts of natural light yet is insulated enough to be opened up to the rest of your home to create a beautiful open plan living space.

These stunning contemporary spaces will be the same temperature as the rest of your home, thanks to a combination of solid walls, high performance glass and an insulated internal pelmet.

Adding large span openings with bi-fold or sliding doors means that you can open a glazed extension up to the outdoors, creating a seamless connection between your home and garden.

Of course, you could add French or patio doors to your glazed extension if you prefer- the choice is yours.

The integrated structural goalpost makes it simple and flexible for you to design your perfect glazed extension with your installer. See p16 for our full structural support suite.





Replacement Roofs

Updating your conservatory with the latest roofing technology from Ultraframe can have a significant impact on the thermal efficiency of your home, making your new room comfortable and cosy all year round.

Replacing the roof and possibly windows and doors is a simple and cost effective solution that can add value as well as warmth, updating your conservatory to the room you want it to be.

Ultraframe's Glass Roof system can be made to any shape or size to fit on an existing dwelling or foundation.

Glass roof technology has come a long way in recent years, meaning that glass is now much more thermally efficient and reduces sun glare. Replacing your roof with high performance glass allows a plentiful supply of natural light to come into your home whilst keeping your room comfortable all year round and reducing heating bills.

Personalise your replacement glass roof by adding a pelmet internally, along with a cornice externally, see p18.





Structural Support Solutions

Create beautiful, structurally sound conservatories and glazed extensions with large openings by adding bolsters to the standard eaves beam as required.

Achieve open-sided *Grand Designs* with clear openings in excess of 6.5m, and doors in excess of 10m. Ultraframe's structural support solutions, including a range of goalposts, provide a hassle-free route to creating large spans of doors or clear spans that are now a key feature of many conservatory and extension designs.

When designing a conservatory or glazed extension with large sets of doors, it is important to ensure you have the right structural support for the roof. This means that the doors underneath don't stick and the corners of your extension have sufficient support to avoid any risk of the building racking. Ultraframe's range of beam reinforcements and goalposts have been specifically designed to work in glazed extensions and conservatories. They are easily integrated into your design without obstructing sightlines so you can enjoy uninterrupted views of your garden.

Goalpost



Super Duty Eaves



Bi-fold Support Beam



Eaves Super Bolster



Combined Bolstered Eaves

Insulated internal pelmet

The internal pelmet is available in any depth between 300mm and 1200mm, this means you can enjoy the light of a conservatory, the look of an orangery and the solid feel of an extension, all in one great value option. Not only will you gain added insulation, you'll also add ambience, with space for downlights, spotlights and speakers.

Slimline ridge

A slimline ridge creates a sleek and contemporary finish to your glazed roof. With less glazing bars required on this super strong ridge, you can let even more light flood in and enjoy uninterrupted views.

Classic ridge

Opt for our classic ridge for a traditional and elegant finish to your glass roof design.

Add sound, light and style; create the **perfect room** for your family and friends

Super-insulated columns


Super-insulated columns add an elegant look to your room, they also deliver five times the insulation of brick pillars.

Cornice

Choose a curved cornice for an elegant traditional look or a flat cornice for more modern designs. One, two or three tier flat cornices finish your structure in style, while hiding the gutters.

Roof vent

A roof vent is one of the fastest ways of ventilating a conservatory during the warmest months of the year. Roof vents are available with a choice of manual openers or an electronic option with thermostat and rain sensor.







1. Insulated internal pelmet. 2. Slimline ridge. 3. Cornice. 4. Roof vent. 5. Classic ridge. 6. Super-insulated column.













Live life in colour

Make your living space your own; an Ultraframe conservatory or glazed extension is available in any RAL colour. From sophisticated ebony black, to contemporary anthracite grey, traditional white or unique emerald green, colour can make a real style statement. Choose one colour for the inside and another for the outside if you wish to complement your property and interior design.


Please note that some options are only available with certain systems/designs. Your Ultraframe installer will advise accordingly.

A coloured conservatory consists of foiled and painted parts along with base colour extrusions. Every effort is made to ensure gloss levels are within reasonable tolerance. RAL and BS colour references are made in good faith. White gutter on white foiled roofs and black gutter is standard on all colour/finishes except Rosewood and Light Oak, where base extrusion colours are used.

Pictures are used for illustration purposes only. Colours throughout are reproduced as accurately as printing/screen will allow, if in doubt always request an actual physical sample of tile/bar/foil swatch.



20



Sage Green














Ebony Black

Anthracite Grey

Glazing options

Glass is generally classified in terms of the following performance criteria:



Light Transmission

Percentage of light transmitted through the unit. A low % can reduce glare from the sun.

Solar Rejection



The proportion of the sun's heat that is rejected. Generally the higher the percentage the better the glass is. However, if you have a North facing or shady site you may want solar rejection to be lower.

I I-Value w/m2



A measure of how good the material is at preventing heat loss to the outside.

The lower the figure, the more thermally efficient it is

Self Cleaning



All Conservaglass is self cleaning and specially designed to remain cleaner for longer than conventional glass. The transparent coating on the glass harnesses the power of ultra-violet rays from the sun and rain (or water) to break down dirt and grime, then wash it clean away.

UV Protection

The higher the percentage, the lower the possibility of furniture and fabrics fading.

Quality as Standard



All our glass is toughened, double glazed safety glass: 4mm glass - 16 mm Argon filled cavity - 4 mm glass, with black warm edge spacer as standard. It is manufactured in specialist roof glass factories and guaranteed for 10 years.



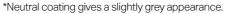


Conservaglass colour options





Tier 4 Tier 3 Tier 2 Tier 1 Conservaglass Conservaglass Conservaglass Conservaglass Celsius Clear Celsius Elite Celsius One Ultra86 Ultimate Blue Standard U-Value 0.9 1.0 1.0 1.0 1.0 1.0 1.2 Light 34% 15% 38% 27% 61% 41% 42% Transmission 58% 67% 60% 83% 86% 83% 80% Rejection **UV Protection/** 94% 90% 94% 90% 86% 83% Blue, Neutral, Blue, Neutral, Blue Azure Blue Blue Blue Neutral Colour tints Aqua, Bronze Aqua, Bronze






Choose the Ultrasky Roof for

bars for uninterrupted views and

The type of ventilation you need is specific to your conservatory, based on many factors such as size, shape and most importantly, aspect in relation to the sun. South facing sites may need more ventilation than North facing sites, and other factors to consider include overshadowing from obstacles such as trees and buildings. A range of ventilation options are available to create a comfortable living environment, all year round.






Engineered to your postcode

All our roofs are designed for the extremes of the UK climate and every Ultraframe roof is engineered to your specific postcode. Our specialist software uses accurate data from NASA to calculate the altitude of your home along with predicted snow loads and wind speed.

The integrated structural design guide within the software draws on weather data and designs your new conservatory, orangery or extension for extreme snow loads and wind speeds that may occur in your location. Simply give the installer your postcode to ensure compliance with the correct structural loads.

Our research and development team continues to innovate and enhance our products, so you can be certain that you're getting the latest in roofing technology engineered specifically for your own home.





more style, more space

Glassroof

By Ultraframe

We have been trading for over 35 years and strive to deliver unrivalled quality and service. It is Ultraframe's policy to continually seek to improve its products, processes and service and we reserve the right to change specifications without prior notice. For further information ask for the CORE brochure.